

Certified by
THÜRINGEN
SO 9001 / 10:15 100 127857
www.turn-thueringen.de

Nr. Reg. Com.: J40/296/1997 Cod Fiscal: RO 9089452

Capital social subscris și vărsat: 60 000 000 LEI

Str. Vaselor nr. 27, 021253, București, Romania Tel: +40 21 210 29 07 | Fax: +40 21 210 35 43 investor.relations@tts-group.ro | www.tts-group.ro

CURRENT REPORT

according to Law no. 24/2017 on issuers of financial instruments and market operations and Regulation no. 5/2018 on issuers of financial instruments and market operations

Report date: April 18'th 2024

Name of the issuing company: TTS (TRANSPORT TRADE SERVICES) S.A.

Registered office: 27 Vaselor street, district 2, Bucharest **Phone/fax number:** +4 021/210.29.07, 021/210.35.43

Sole Registration Code with the Trade Register Office: 9089452

Order Number in the Trade Register: J40/296/1997

Share capital: RON 60.000.000

Regulated market on which the issued securities are traded: Bucharest Stock Exchange - Premium Tier

(market symbol: TTS)

Important events to be reported:

TTS' ESG Morningstar Sustainalytics risk score is 21.8 (average risk, 37th percentile across the entire universe of companies for which Sustainalytics calculates risk scores – 16,313 companies, 40th percentile on the transportation industry – 414 companies, and 36th percentile below the shipping industry – 103 companies), **down from 24.8** (average risk, 47th percentile across the entire universe of companies for which Sustainalytics calculates risk scores – 15,563 companies, 56th percentile on the transportation industry – 395 companies, and 62nd percentile below the shipping industry – 97 companies), according to the report published on April 25, 2023.

The <u>TTS Risk Report</u> has been published on the company's website in the <u>ESG Reports</u> section and is attached to this current report.

Gabriel-Andrei TECHERĂ

Director of Corporate Governance and Investor Relations

Shipping Romania BSE:TTS CORE FRAMEWORK

ESG Risk Rating

21.8

-2.9

Medium Risk

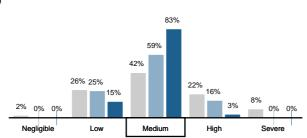


Last Full Update Sep 29, 2023

Momentum

∠ ESG Risk Rating Score Change Log

ESG Risk Rating Distribution



ESG Risk Rating Ranking

UNIVERSE	RANK PERCENTIL (1 St = lowest risk) (1 St = Top Scot		
Global Universe	5881 /16313	37th	
Transportation INDUSTRY	163 /414	40th	
Shipping SUBINDUSTRY	37 /103	36th	

Peers Table

Peers (Market cap \$0.0 - \$0.0bn)	Exposure	Management	ESG Risk Rating
1. Stena AB	32.0 Low	40.1 Average	20.7 Medium
2. British Columbia Ferry Services, Inc.	31.4 Low	35.5 Average	21.6 Medium
3. Transport Trade Services SA	35.3 Medium	43.3 Average	21.8 Medium
4. Stena International SARL	31.4 Low	33.8 Average	22.0 Medium
5. Ocean Yield AS	34.6 Low	37.8 Average	23.1 Medium

Shipping Romania BSE:TTS CORE FRAMEWORK

ESG Risk Analysis

Exposure refers to the extent to which a company is exposed to different material ESG Issues. The exposure score takes into consideration subindustry and company-specific factors such as its business model.

ESG Risk Exposure

35.3 0.0 Medium Momentum



Companies in this subindustry typically face the highest risk exposure to the material ESG issues Emissions, Effluents and Waste, Carbon -Own Operations, and Occupational Health and Safety.

Exposure Analysis		
Subindustry Exposure		36.0
Overall Beta	х	0.98
Company Exposure		35.3

Beta Indicators	Beta Signal
Accounting and Taxation	0.00
Anti-Competitive Practices	0.00
Bribery and Corruption	0.00
Business Ethics	0.00
Corporate Governance	0.00
Emissions, Effluents and Waste	0.00
Energy Use and GHG Emissions	0.00
Occupational Health and Safety	0.00
Intellectual Property	0.00
Labour Relations	0.00
Lobbying and Public Policy	0.00
Sanctions	0.00
Operating Performance	0.00
Solvency	0.00
Financial Flexibility	0.00
Asset Performance	0.00
Carbon Emissions	0.00
Qualitative Overlay	0.00
Subindustry Correction Factor	-0.02
Exceptional Event Adjustment	0.00
Total Beta Signal	-0.02
Baseline	+1.00
Issue Beta	0.98



Shipping Romania BSE:TTS CORE FRAMEWORK

Management refers to how well a company is managing its relevant ESG issues. The management score assesses the robustness of a company's ESG programs, practices, and policies.

ESG Risk Management

43.3 +9.5 Average Momentum



The company's disclosure is very strong, signaling a high degree of accountability to investors and the public.It has some initiatives to manage risks related to material ESG issues, however, the initiatives are not sufficient to manage all of its risks.Nevertheless, the company has not been implicated in any significant ESG-related controversies.

Management Indicators	Raw Score	Weight	Weighted Score
Environmental Policy	25	8.4%	2.1
Environmental Management System	100	0.5%	0.5
EMS Certification	100	0.5%	0.5
Green Logistics Programmes	50	3.2%	1.6
Carbon Intensity	20	1.8%	0.4
Carbon Intensity Trend	20	9.2%	1.8
Freedom of Association Policy	0	0.8%	0.0
Working Hours Policy	0	3.8%	0.0
Diversity Programmes	25	1.9%	0.5
Employee Turnover Rate	20	3.2%	0.6
Human Capital Development	0	10.2%	0.0
Health & Safety Certifications	80	12.4%	9.9
LTIR Trend	40	7.7%	3.1
Scope of Social Supplier Standards	0	1.8%	0.0
Bribery & Corruption Policy	25	2.0%	0.5
Whistleblower Programmes	0	5.3%	0.0
Global Compact Signatory	0	0.5%	0.0
ESG Reporting Standards	100	3.0%	3.0
Verification of ESG Reporting	0	0.5%	0.0
ESG Governance	100	5.2%	5.2
Board Diversity	60	1.0%	0.6
Board Independence	50	8.5%	4.2
Lobbying and Political Expenses	100	5.5%	5.5

Shipping Romania BSE:TTS CORE FRAMEWORK

Management refers to how well a company is managing its relevant ESG issues. Our management score assesses the robustness of a company's ESG programs, practices, and policies.

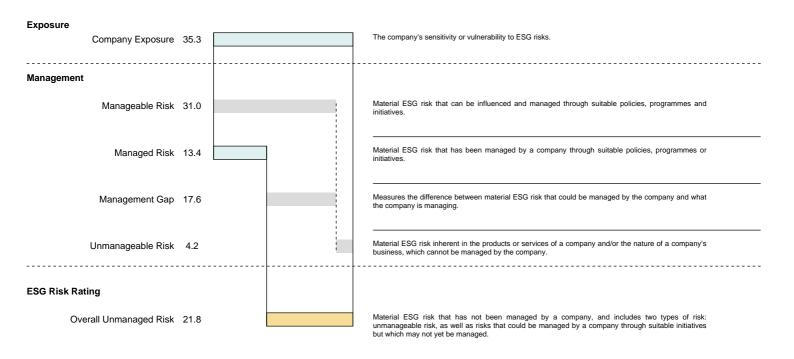
Management Indicators	Raw Score	Weight	Weighted Score
♠ Accounting and Taxation	Category 0	0.0%	0.0
♠ Anti-Competitive Practices	Category 0	0.0%	0.0
Bribery and Corruption	Category 0	0.0%	0.0
⚠ Business Ethics	Category 0	0.0%	0.0
♠ Corporate Governance	Category 0	0.0%	0.0
♠ Emissions, Effluents and Waste	Category 0	0.0%	0.0
⚠ Energy Use and GHG Emissions	Category 0	0.0%	0.0
♠ Intellectual Property	Category 0	0.0%	0.0
⚠ Labour Relations	Category 0	0.0%	0.0
⚠ Lobbying and Public Policy	Category 0	0.0%	0.0
♠ Occupational Health and Safety	Category 0	0.0%	0.0
♠ Sanctions	Category 0	0.0%	0.0
Constant*		3.3 %	3.3
Weighted Sum			43.3

^{*} Sustainalytics measures management performance on a focused set of indicators for core companies and applies a constant value to the management score to account for the contribution to management score that would be expected from indicators that are not in use.



Shipping Romania BSE:TTS CORE FRAMEWORK

Risk Decomposition



Momentum Details

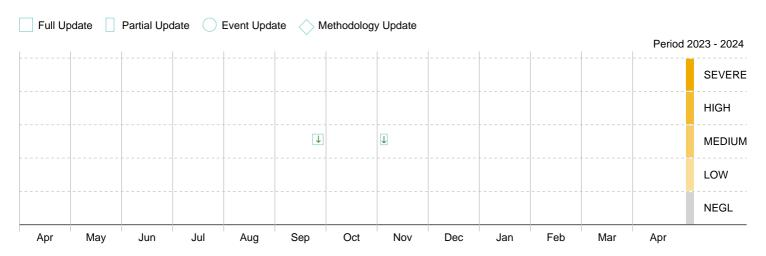






Shipping Romania BSE:TTS CORE FRAMEWORK

ESG Risk Rating Score Change Log View Glossary



Attribute Date	Value Before Change	Value After Change	riangle Change In Value	Change Trigger
2023/11/07	22.8	21.8 ↓	-1.0	Partial Update
2023/09/29	24.8	22.8 ↓	-2.0	Full Update





Exposure Details

NDICATORS DETAILS	
EA.E.2.1 - Accounting and Taxation	EA.E.4.1 - Anti-Competitive Practices
0.00	0.00
Beta Signal	Beta Signal
No evidence of relevant controversies	No evidence of relevant controversies
EA.E.6.1 - Bribery and Corruption	EA.E.7.1 - Business Ethics
0.00	0.00
Beta Signal	Beta Signal
No evidence of relevant controversies	No evidence of relevant controversies
EA.E.13.1 - Corporate Governance	EA.E.14.1 - Emissions, Effluents and Waste
0.00	0.00
Beta Signal	Beta Signal
No evidence of relevant controversies	No evidence of relevant controversies
EA.E.15.1 - Energy Use and GHG Emissions	EA.E.20.1 - Occupational Health and Safety
0.00	0.00
Beta Signal	Beta Signal
No evidence of relevant controversies	No evidence of relevant controversies
EA.E.21.1 - Intellectual Property	EA.E.22.1 - Labour Relations
0.00	0.00
Beta Signal	Beta Signal



No evidence of relevant controversies

No evidence of relevant controversies



Exposure Details

EA.E.23.1 - Lobbying and Public Policy	EA.E.30.1 - Sanctions
0.00	0.00
Beta Signal	Beta Signal
No evidence of relevant controversies	No evidence of relevant controversies
EA.F.1.1 - Operating Performance	EA.F.2.1 - Solvency
0.00	0.00
Beta Signal	Beta Signal
The company's net income margin is unknown.	based on available evidence, the company does not disclose any data on its deb equity ratio
EA.F.3.1 - Financial Flexibility	EA.F.4.1 - Asset Performance
0.00	0.00
Beta Signal	Beta Signal
The company's cash flow ratio is unknown.	The company's return on assets is unknown.
EA.P.1.1 - Carbon Emissions	EA.S.1.1 - Qualitative Overlay
0.00	0.00
Beta Signal	Beta Signal
Disclosure on carbon emissions is insufficient to determine performance relative to peers	Answer category for neutral beta signal adjustment
Transport Trade Services SA Annual Report 2021	

EA.S.2.1 - Subindustry Correction Factor

- 0.02 Beta Signal Answer category for negative beta signal adjustment

EA.S.3.1 - Exceptional Event Adjustment

0.00 Beta Signal

The company has not experienced any controversies of Category 4 or higher within this issue.





25

Management Details

8.4%

INDICATORS DETAILS

E.1.1 - Environmental Policy

Raw Score	Weight	Weighted Score
The company has	a weak policy	
Criteria		
Commitment	to environmental protection	on
Commitment	to use natural resources o	or energy more efficiently
Commitment	to report regularly on envi	ronmental issues
Commitment	co consult with stakeholde	ers on environmental issues
Commitment	to monitor the company's	environmental performance
Commitment	o implement an environm	ental management system
Approved by	senior management or the	e board of directors
Commitment	to reduce emissions, relea	ases and waste
Commitment	to create environmental a	wareness

2.1

Citations

Transport Trade Services SA Sustainability Report 2022 (FY2022)

E.1.2 - Environmental Management System

100	0.5%	0.5
Raw Score	Weight	Weighted Score
The company has a	verv strong EMS	

Criteria

\checkmark	Environmental	performance	records
--------------	---------------	-------------	---------

External environmental audits

Managerial or board level responsibility for environmental issues

Monitoring and measurement

Internal environmental audits

Training and awareness programmes for employees

Corrective actions to stimulate continual improvement

Environmental programmes

Assigned roles and responsibilities

Identification of products, activities and services that have significant impacts on the environment

Internal and external communications on environmental management issues

Objectives, targets and deadlines

Compliance with environmental regulation

Citations

Transport Trade Services SA Sustainability Report 2022 (FY2022)

E.1.3 - EMS Certification

100	0.5%	0.5
Raw Score	Weight	Weighted Score
90% or more of the compa	any's activities have receive	ed external certification

Citations

The company provided feedback on 12 October 2023

Transport Trade Services SA Sustainability Report 2022 (FY2022)

E.1.7.1 - Green Logistics Programmes

50	3.2%	1.6
Raw Score	Weight	Weighted Score
The company has a r	programme to improve	the environmental performance of its

logistics and its fleet management

Citations

Transport Trade Services SA Sustainability Report 2022 (FY2022)





Management Details

E.1.9 - Carbon Intensity

20	1.8%	0.4
Raw Score	Weight	Weighted Score

Disclosure on carbon emissions is insufficient to determine performance relative to peers

E.1.10 - Carbon Intensity Trend

20	9.2%	1.8
Raw Score	Weight	Weighted Score

Disclosure is insufficient to calculate the company's carbon intensity trend over the last 3 years

S.1.1 - Freedom of Association Policy

0	0.8%	0.0
Raw Score	Weight	Weighted Score
Based on available evide association	nce, the company does not	have a policy on freedom of

S.1.1.1 - Working Hours Policy

0	3.8%	0.0
Raw Score	Weight	Weighted Score
Paged on available aviden	on the company does not b	hava a policy on working

Based on available evidence, the company does not have a policy on working hours

S.1.3 - Diversity Programmes

25	1.9%	0.5
Raw Score	Weight	Weighted Score
The company has a weak	programme	
Criteria		
Diversity monitoring of	or audits	
Initiatives to respuit from	om diverse telent	

Criteria
Diversity monitoring or audits
Initiatives to recruit from diverse talent
Employee affinity groups, diversity councils, or networking groups
Mentorship programmes
Managerial or board level responsibility for diversity initiatives
Training and guidance regarding diversity
Initiatives supporting a diverse workforce
The company has a programme that applies to less than 50% of operations

S.1.5 - Employee Turnover Rate

20	3.2%	0.6
Raw Score	Weight	Weighted Score

The company does not disclose data about employee turnover rates

Citations

Transport Trade Services SA Sustainability Report 2022 (FY2022)

Citations

Transport Trade Services SA Sustainability Report 2022 (FY2022)





Management Details

S.1.5.2 - Human Capital Development		S.1.6.4 - Health & Safety Certifications			
0	10.2%	0.0	80	12.4%	9.9
Raw Score	Weight	Weighted Score	Raw Score	Weight	Weighted Score
Based on available	e evidence, the company of	does not have a programme	75-89% of the com	pany's facilities have rece	eived external certification
Criteria			Citations		
$\overline{}$	talent recruitment human capital developme	nt metrics	Transport Trade Se	ervices SA Sustainability F	Report 2022 (FY2022)
_	talent development				
Regular forma		all permanent employees aligned			
_	talent retention				
Reporting on	human capital risk assess	ment			
Formal mech	anisms to promote an ope	n feedback culture			
Quantitative t	argets related to human ca	apital development			
S.1.6.5 - LTIR 40 Raw Score	Trend 7.7% Weight	3.1 Weighted Score	S.2.1 - Scope 0 Raw Score	of Social Supplier 1.8% Weight	Standards 0.0 Weighted Score
	······	ncident rate, but disclosure is	Rased on available		does not have social supply
insufficient to calci		noident rate, but disclosure is	standards	e evidence, the company t	ioes not have social supply
Citations			Criteria		
Transport Trade S	ervices SA EHS Report 20)22, released July 2023	Addresses ma	aximum working hours	
				n-discrimination	
			Addresses chi		
			\simeq	rporal punishment/discipli nimum living wages	nary practices
				alth and safety	
				· · · · · · · · · · · · · · · · · · ·	the right to collective bargai
			Addresses fre		
			Addresses fre		the right to collective bargar
			Addresses for		the right to collective t



Management Details

	y & Corruption Pol	icy	G. I.Z - WIIISU	eblower Programn	ies
25	2.0%	0.5	0	5.3%	0.0
Raw Score	Weight	Weighted Score	Raw Score	Weight	Weighted Score
The company has	a weak policy or a genera	I statement addressing the issue	Based on available	e evidence, the company	does not have a programme
Criteria			Criteria		
	vidence of a formal policy dressing the issue	but the company has a general		, ,	I reports are treated confidentially
_	9	nmitment to minimize these		nt, reporting hotline availa	
\subseteq	what is considered accep			uppliers, customers and o	•
	oribery or corruption			mmunicated to employee	S
Prohibition of	*			cal languages	
$\underline{}$	d prohibition of facilitation p	payments	Non-retaliation		
		•		place to process whistlebl	·
Citations			Disclosure on measures tak		ceived, the types of misconduct an
	vided feedback on 12 Octo				
Transport Trade S	Services SA Sustainability I	Report 2022 (FY2022)	Citations		
			Transport Trade S	ervices SA Sustainability	Report 2022 (FY2022)
	I Compact Signator	0.0	G.2.1 - ESG R	eporting Standard	s 3.0
0	-	-			
0 Raw Score	0.5%	0.0 Weighted Score	100 Raw Score	3.0%	3.0 Weighted Score
0 Raw Score	0.5% Weight	0.0 Weighted Score	100 Raw Score	3.0% Weight	3.0 Weighted Score
O Raw Score The company is no	0.5% Weight ot a signatory to the UN G	0.0 Weighted Score	100 Raw Score The company's ES	3.0% Weight	3.0 Weighted Score
O Raw Score The company is no Citations United Nations Glo	0.5% Weight ot a signatory to the UN G	0.0 Weighted Score lobal Compact balcompact.org; accessed 12 July	100 Raw Score The company's ES	3.0% Weight G reporting is very strong ervices SA Sustainability	3.0 Weighted Score
O Raw Score The company is no Citations United Nations Glo	0.5% Weight ot a signatory to the UN G	0.0 Weighted Score lobal Compact balcompact.org; accessed 12 July	100 Raw Score The company's ES Citations Transport Trade Sc	3.0% Weight G reporting is very strong ervices SA Sustainability	3.0 Weighted Score
O Raw Score The company is no Citations United Nations Glo 2023 G.2.2 - Verific	0.5% Weight ot a signatory to the UN G obal Compact, www.unglo	0.0 Weighted Score lobal Compact balcompact.org; accessed 12 July	100 Raw Score The company's ES Citations Transport Trade Score	3.0% Weight G reporting is very strong ervices SA Sustainability	3.0 Weighted Score
Raw Score The company is no Citations United Nations Glo 2023 G.2.2 - Verific O Raw Score	0.5% Weight of a signatory to the UN Gobal Compact, www.unglo	0.0 Weighted Score lobal Compact balcompact.org; accessed 12 July rting 0.0	100 Raw Score The company's ES Citations Transport Trade Score G.2.5 - ESG G 100 Raw Score	3.0% Weight G reporting is very strong ervices SA Sustainability overnance 5.2%	3.0 Weighted Score Report 2022 (FY2022) 5.2 Weighted Score



Management Details

board is female. 4.1 There are no fem: 1.4 Women constitute 1.1 There are no won	en serve on the bale senior executiv	pard, but less than one-third of the	Criteria 9.2 Nominally	8.5% Weight el of board independence	4.2 Weighted Score is adequate
Criteria 1.3 Two or more worn board is female. 4.1 There are no fem. 1.4 Women constitute 1.1 There are no worn	en serve on the bale senior executivone-third or more	ve average pard, but less than one-third of the	The company's lev Criteria 9.2 Nominally	el of board independence	
Criteria 1.3 Two or more worn board is female. 4.1 There are no fem. 1.4 Women constitute 1.1 There are no worn	en serve on the bale senior executiv	pard, but less than one-third of the	Criteria 9.2 Nominally		is adequate
1.3 Two or more worn board is female. 4.1 There are no female. 1.4 Women constitute 1.1 There are no worn	ale senior executiv		9.2 Nominally		
board is female. 4.1 There are no fem: 1.4 Women constitute 1.1 There are no won	ale senior executiv				
1.4 Women constitute1.1 There are no won	one-third or more	es disclosed.		independent directors are areholder/ the CEO or oth	e affiliated with the company/ er insiders.
1.1 There are no won			8.1 The level of	of board independence ex	ceeds market practice.
		1.4 Women constitute one-third or more of the board's membership.			etermine the board's level of
1 2 There is only one	1.1 There are no women on the board.		independence		
 1.2 There is only one woman on the board. 3.3 The company has no disclosed diversity policy or has affirmatively disclosed the absence of a policy for its board membership. 3.1 The company has disclosed a robust diversity policy including specific 			any has a controlling shar		
		directors.	n audit of other monitoring	g board in addition to the board of	
		1.4 Two thirds	or more of the board me	mbers are independent.	
		e diversity of board membership.	4.1 There are	more than two executives	s on the board of directors.
		laic or non-material diversity policy	1.2 The board	lacks an independent ma	ajority.
for its board members	hip.		8.2 The level of	of board independence m	eets market practice.
			3.1 The board	is one-tiered with execut	ive representation.
			3.2 The board executives.	is two-tiered with a super	rvisory board composed of non-
				has an independent majors are independent.	ority, but less than two thirds of the
			1.1 The board	lacks any independent re	epresentation.
			8.3 The level of	of board independence la	gs market practice.
				ally independent directors areholder/ the CEO or oth	are affiliated with the company/ er insiders.

	e evidence, the company does not make pol in lobbying activities	litical contributions	
Citations			
European Commis www.ec.europa.eu	sion & European Parliament Transparency ; accessed 12 July 2023	Register,	
The company prov	rided feedback on 12 October 2023		

Weighted Score



Raw Score

Weight

Shipping Romania BSE:TTS

CORE FRAMEWORK

GLOSSARY OF TERMS

Attribute Date

Publication Date when there is any change to the ESG Risk Score, ESG Risk Category, Sub-Industry or Framework.

Beta (Beta, β)

A factor that assesses the degree to which a company's exposure deviates from its subindustry's exposure on a material ESG issue. It is used to derive a company-specific issue exposure score for a material ESG issue. It ranges from 0 to 10, with 0 indicating no exposure, 1 indicating the subindustry average, and 10 indicating exposure that is ten times the subindustry average.

Change in Value

Delta between current and previous ESG Risk Scores.

Change Trigger

Explains what triggered a company's score to change (e.g., methodology, event, annual update, partial update).

Constant

A value applied to the management score within the Core methodology to account for the contribution to management score that would be expected from indicators that are not in the Core framework's focused indicator set but are used in the Comprehensive framework.

ESG Risk Category

Companies' ESG Risk Rating scores are assigned to five ESG risk categories in the ESG Risk Rating:

Negligible risk: enterprise value is considered to have a negligible risk of material financial impacts driven by ESG factors

Low risk: enterprise value is considered to have a low risk of material financial impacts driven by ESG factors

Medium risk: enterprise value is considered to have a medium risk of material financial impacts driven by ESG factors

High risk: enterprise value is considered to have a high risk of material financial impacts driven by ESG factors

Severe risk: enterprise value is considered to have a severe risk of

Note that because ESG risks materialize at an unknown time in the future and depend on a variety of unpredictable conditions, no predictions on financial or share price impacts, or on the time horizon of such impacts, are intended or implied by these risk categories.

material financial impacts driven by ESG factors

ESG Risk Rating Score (Unmanaged Risk Score)

The company's final score in the ESG Risk Rating; it applies the concept of risk decomposition to derive the level of unmanaged risk for a company.

Event Category

Sustainalytics categorizes events that have resulted in negative ESG impacts into five event categories: Category 1 (low impact); Category 2 (moderate impact); Category 3 (significant impact); Category 4 (high impact); and Category 5 (severe impact).

Event Indicator

An indicator that provides a signal about a potential failure of management through involvement in controversies.

Event Update

An internal process where an update of an event assessment for a company is performed; the event update is typically done when news about the involvement of a company in a controversy is reaching a certain threshold that requires either an initial event assessment or an update of an existing event assessment.

Excess Exposure

The difference between the company's exposure and its subindustry exposure.

Exposure

A company or subindustry's sensitivity or vulnerability to ESG risks.

Full Update

An internal process where a full assessment of a company is performed; the full update is typically done on an annual basis for ESG Risk Ratings.

Manageable Risk

Material ESG risk that can be influenced and managed through policies, programmes and initiatives.

Managed Risk

Material ESG Risk that has been managed by a company through policies, programmes and initiatives.

Management

A company's handling of ESG risks.

Management Gap

Refers to the difference between what a company has managed and what a company could possibly manage. It indicates how far the company's performance is from best practice.

Management Indicator

An indicator that provides a signal about a company's management of an ESG issue through policies, programmes or quantitative performance.

Methodology Update

An internal process where the methodological architecture of a product is changed leading to changes in the rating/assessment of a company; methodological updates typically occur once within 3-5 years and are rolled out for all companies at once.

Partial Update

An internal process where data points that feed a rating/assessment of a company are updated outside of the full update process and limited in scope; the partial update is typically restricted to a limited number of data points and occurring periodically.

Subindustry

Subindustries are defined as part of Sustainalytics' own classification system.



Shipping Romania BSE:TTS CORE FRAMEWORK

GLOSSARY OF TERMS

Unmanageable Risk

Material ESG Risk inherent from the intrinsic nature of the products or services of a company and/or the nature of a company's business, which cannot be managed by the company if the company continues to offer the same type of products or services and remains in the same line of business.

Unmanaged Risk

Material ESG risk that has not been managed by a company, and includes two types of risk: unmanageable risk, as well as risks that could be managed by a company through suitable initiatives, but which may not yet be managed (management gap).

Value after Change

Current ESG Risk Score, ESG Risk Category, Sub-Industry or Framework.

Value before Change

Previous ESG Risk Score, ESG Risk Category, Sub-Industry or Framework.



Shipping Romania BSE:TTS CORE FRAMEWORK

DISCLAIMER

Copyright ©2023 Sustainalytics, a Morningstar company. All rights reserved.

The information, methodologies, data and opinions contained or reflected herein are proprietary of Sustainalytics and/or content providers, intended for internal, non-commercial use and may not be copied, distributed or used in any other way, including via citation, unless otherwise explicitly agreed in writing. They are not directed to, or intended for distribution to or use by India-based clients or users and their distribution to Indian resident individuals or entities is not permitted.

They are provided for informational purposes only and (1) do not constitute an endorsement of any product, project, investment strategy or consideration of any particular environmental, social or governance related issues as part of any investment strategy; (2) do not constitute investment advice, nor represent an expert opinion or negative assurance letter; (3) are not part of any offering and do not constitute an offer or indication to buy or sell securities, to select a project or make any kind of business transactions; (4) are not an assessment of the issuer's economic performance, financial obligations nor of its creditworthiness; (5) are not a substitute for professional advice; (6) past performance is no guarantee of future results; (7) have not been submitted to, nor received approval from, any relevant regulatory bodies.

These are based on information made available by third parties, subject to continuous change and therefore are not warranted as to their merchantability, completeness, accuracy, up-to-datedness or fitness for a particular purpose. The information and data are provided "as is" and reflects Sustainalytics' opinion at the date of its elaboration and publication.

Neither Sustainalytics/Morningstar nor their content providers accept any liability from the use of the information, data or opinions contained herein or for actions of third parties in respect to this information, in any manner whatsoever, except where explicitly required by law.

Any reference to content providers' names is for appropriate acknowledgement of their ownership and does not constitute a sponsorship or endorsement by such owner. A list of our content providers and their respective terms of use is available on our website. For more information visit http://www.sustainalytics.com/legal-disclaimers.

Sustainalytics may receive compensation for its ratings, opinions and other deliverables, from, among others, issuers, insurers, guarantors and/or underwriters of debt securities, or investors, via different business units. Sustainalytics believes it has put in place appropriate measures designed to safeguard the objectivity and independence of its opinions. For more information visit **Governance Documents** or contact **compliance@sustainalytics.com**.

